

PRODUCT DATASHEET FL MAX LUM P 600W 757 SYM 30 WAL

FLOODLIGHT MAX 600W LUMINAIRE HEAD | High-power floodlight for large area and sports lighting, up to 82 klm



Areas of application

- Outdoor use (IP66)
- Lighting of large areas
- Sports facilities
- Construction areas
- Direct replacement for luminaires using HID lamps

Product benefits

- Very bright, robust and durable
- Energy savings of up to 45 % compared to luminaires that use conventional discharge lamps
- Easy dimming to 50% by wiring
- No upper light output ratio (ULOR 0%) when mounted at 0° tilt
- Optimized product logistic, luminaire heads and power supplies to be ordered separately in stand-alone packaging
- Low flicker light
- 5 years guarantee

Product features

- $-\,$ Modular, high-power floodlight with up to 135 lm/W
- $\,$ $\,$ Joint or separate installation with Floodlight Max power supply with up to 40 m distance
- Available with 10°, 30° and 60° symmetric beam angles, as well as 50°x110° asymmetric light distribution
- Mounting bracket for up to 180° tilting
- Highly-transparent, tempered glass diffusor



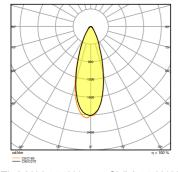
TECHNICAL DATA

Electrical data

Nominal wattage	600.00 W
Nominal voltage	180 V
Mains frequency	5060 Hz
Nominal current	3160 mA
Operating mode	External LED driver

Photometrical data

Luminous flux	81000 lm	
Luminous efficacy	135 lm/W	
Color temperature	5700 K	
Light color (designation)	Cool Daylight	
Color rendering index Ra	≥70	
Standard deviation of color matching	< 5 sdcm	
Luminous intensity	-	
Low flicker	Yes	
Flickering metric (Pst LM)	-	
Stroboscope effect metric (SVM)	-	
Photobiological safety group acc. to EN62778	RG2	
Beam angle	30 °	



FL MAX 600W 757 SYM 30 WAL

Dimensions & Weight

Length	472.00 mm
--------	-----------

Width	591.00 mm
Height	279.00 mm
Product weight	15800.00 g
Cable length	1300 mm

FL MAX LUM P 600W

Materials & Colors

Product color	Gray	
Housing color	Gray	
Body material	Aluminum	
Cover material	Glass	
Light emitting surface material	Glass	
Glow Wire Test according to IEC 60695-2-12	650 °C	
Mercury content	0.0 mg	

Application & Mounting

Ambient temperature range	-30+50 °C	
Temperature range at storage	-40+70 °C	
Type of connection	Terminal, 3-Pole (L, N, PE)	
Type of protection	IP66	
Protection class IK (shock resistance)	IK08	
Dimmable	Yes	
Mounting type	Surface	
Mounting location	Wall / Pole / Floor	
Application environment	Outdoor	
Adjustable	Yes	
With light source	Yes	

Lifespan

Lifespan L70/B50 at 25 °C	100000 h ¹⁾
Lifespan L80/B10 at 25 °C	75000 h ¹⁾
Lifespan L80/B50 at 25 °C	75000 h
Lifespan L90/B10 at 25 °C	50000 h

Number of switching cycles	100000
----------------------------	--------

¹⁾ t[h]: L70 / B50 @ 25 °C (Ta), t[h]: L80 / B10 @ 25 °C (Ta), t[h]: L90 / B10 @ 25 °C (Ta)

Certificates & Standards

Standards	CE / CB / ENEC / EAC / EPD	
Luminaire with limited surface temperature, "D sign"	No	
Ball shot safe	Yes	
EPD	LEDV-00007-V01.01-EN	
Replaceable light source (EPREL)	Not replaceable	

EQUIPMENT / ACCESSORIES

- Power supply not included in luminaire head delivery unit
- Operation only with official 600 W power supply, GTIN(EAN) 4058075580718
- Aiming device in preparation
- Visor for front light cut-off in preparation

Safety advice

- Floodlight Max Luminaire Heads must be operated with official Floodlight Max Power Supplies only, as described in the user manual.
- If only one fixation point is used for luminaires installed higher >3m, a secondary fixation of luminaire and bracket (e.g. a restraining wire) is needed for safety reasons.
- The luminaire should be positioned so that prolonged staring into the luminaire at a distance closer than 4 m is not expected.
- All electrical connections must be made by a qualified person.
- Caution, risk of electric shock.
- Product in protection class I. All electrically conductive, metallic housing parts that can absorb voltage during operation or during maintenance in the event of a fault must be continuously connected to the protective earthing conductor.

DOWNLOAD DATA

	Documents and certificates	Document name	
PDF	User instruction / safety instructions	FLOODLIGHT MAX	
PDF	Legal information	LSI FL MAX LUM P	
PDF	Legal information	Legal Insert FL MAX LUM/POWER SUPPLY	
PDF	Legal information	Informationstext 18 Abs 4 ElektroG	
PDF	Declarations of conformity	FL MAX P LUM	

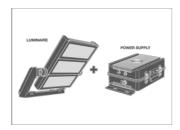
	Documents and certificate	S	Document name	
PDF	Declarations of conformity	JKCA FL MAX LUM		
PDF	Declarations of conformity	UKCA	FL MAX LUM P	
	Photometric and lighting d	esign files	Document name	
	IES file (IES)		FL MAX 600W 757 SYM 30 WAL	
	LDT file (Eulumdat)		FL MAX 600W 757 SYM 30 WAL	
	ULD file (DIALux)		FL MAX LUM P 600W 757 SYM 30	
POF	ROLF file (RELUX)		FL MAX 600W HEAD 757 SYM 30 WAL	
	Light distribution curve type polar		FL MAX 600W 757 SYM 30 WAL	
	CAD/BIM files		Document name	
- INC.	BIM Revit 3D		Floodlight Max	
STEP .	CAD STEP 3D		FL MAX 600W	
		_		
	Tender texts	Document name		
	Tender documents	FLOODLIGHT MAX 600W LUMINAIRE HEAD 757 SYM 30 WAL-EN		


LOGISTICAL DATA

Product code	Packaging unit (Pieces/Unit)	Dimensions (length x width x height)	Gross weight	Volume
4058075580596	Shipping box	619 mm x 619 mm x 238 mm	15800.00 g	91.19 dm ³

The mentioned product code describes the smallest quantity unit which can be ordered. One shipping unit can contain one or more single products. When placing an order, for the quantity please enter single or multiples of a shipping unit.

ADDITIONAL CATALOG INFORMATION





References / Links

- For Guarantee see www.ledvance.com/guarantee

DISCLAIMER

Subject to change without notice. Errors and omission excepted. Always make sure to use the most recent release.